

## **Mounting Instruction**

# Directional antenna for 2.4 GHz with 14 dBi gain BAT-ANT-N-14G-IP23

#### Safety instructions



#### **ELECTRIC SHOCK OR FALLING**

Avoid mounting the antenna near power lines.

When installing an antenna from a ladder or elevating equipment, take precautions to avoid falling and ensure the equipment is securely positioned on solid ground.

Failure to follow these instructions can result in death, serious injury, or equipment damage.

#### General instructions

If exposed to extreme environmental conditions, especially icy conditions or a polluted atmosphere, the connectors should be covered with a self-vulcanizing tape or a cold shrink tube.

#### Disclaimer

All pertinent country, state, regional, and local safety regulations must be observed when installing and using this product. For reasons of safety and to help ensure compliance with documented system data, only the manufacturer should perform repairs to components. This equipment must only be installed and serviced by qualified personnel.

## ■ Pole/flat surface mounting

Note: For pole mounting, use a tightening torque of 35.4 lb in / 4 Nm.

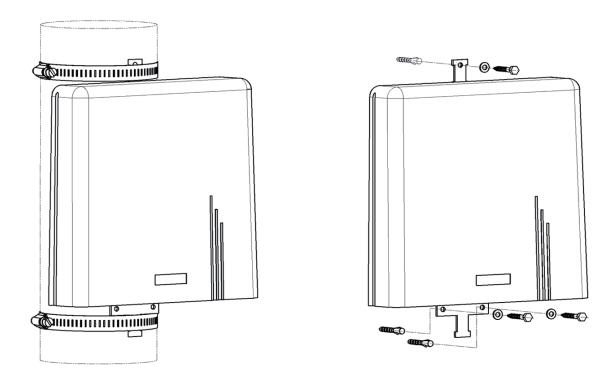


Figure 1: Pole/flat surface mounting

## ■ Mounting with down-tilt bracket

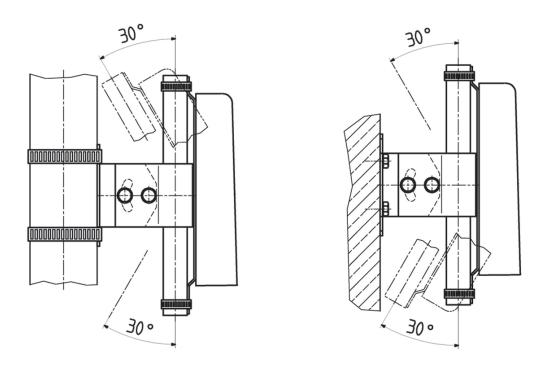


Figure 2: Mounting with down-tilt bracket

## ■ Mounting with side-tilt bracket

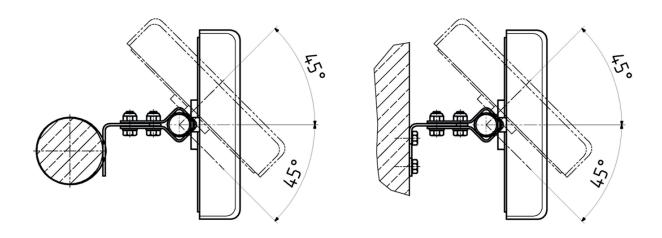


Figure 3: Mounting with side-tilt bracket